

CentraleSupélec

UNIVERSITE PARIS-SACLAY

International Student Welcome Guide



ello! This guide is to help international students joining CentraleSupélec, whether they are degree seeking students or non-degree seeking students. So if you are concerned, congratulations for having been accepted here and we hope that you will have an incredible experience!

The goal of this guide is to gather all the useful information for an international student at CentraleSupélec. So hold your questions, you'll probably find the answer in this guide!

We strongly advise to read you the first part of this booklet before coming, as all essential information is explained to make sure that you don't forget anything. The rest of the guide contains useful information for after your arrival.

This guide was prepared by the PRI (Pôle des Relations Internationales) which is the International Office of CentraleSupélec and the BDI (Bureau de l'International), the students' club whose purpose is to help international students. ΚΑΛΩΣ ΟΡΙΣΑ FNVFNI **GIYANEMLIKE** ПОЖАЛОВАТЬ!

Table of content

1. PRE ARRIVAL STEPS

- 1.1 Documents you should bring from home 1.2 Visa
- 1.3 How to arrive on campus
 - Paris Saclay

Metz

2. ACCOMMODATION

2.1 Campus Map Paris Saclay

Rennes

Metz

- 2.2 Residence
 - Paris saclay

Rennes

- Metz
- 2.3 CAF

3. MONEY

3.1 Credit Card & Société Générale

3.2 Cash payments at the beginning of the

year

3.3 Izly

3.4 Cost of living

4. TRANSPORTS

- Paris Saclay
- 4.1 Buses and RER
- 4.2 Clem Mob
- Rennes
- 4.1 Buses and Metros

4.2 Bicycle

- Metz
- 4.1 Trains
- 4.2 Buses
- 4.3 Airports

5. HEALTH

- 5.1 Social Security
- 5.2 Complementary insurance
- 5.3 Close pharmacies and hospitals
 - **Paris Saclay**

Rennes

Metz

5.4 CentraleSupélec Health and SGVB Services Paris Saclay Rennes

Kennes

6. FOOD

- 6.1 Supermarkets
 - **Paris Saclay**

Rennes

- Metz
- 6.2 Eating on campus
 - Paris Saclay Rennes
 - Metz

7. LIVING ON CAMPUS

- 7.1 Associations
 - Paris Saclay

Rennes

- 7.2 Sports
- 7.3 Stay tuned
- 7.4 What to do on weekends
- Rennes
- Metz

8. DIGITAL LIFE ON CAMPUS

- 8.1 Accounts
- 8.2 Websites and Applications
- 8.3 Internet
- 8.4 Subscribe to a French phone number
- 8.5 Printing on campus

9. SECURITY

- 9.1 PC Security
 - **Paris Saclay**
 - Rennes
 - Metz
- 9.2 Emergency numbers
- 9.3 Who to reach out to in case of emergency

10. FRENCH LANGUAGE

- 10.1 Cavilam
- 10.2 BasiCS
- 10.3 French Vocabulary

11. STUDIES

- 11.1 Holidays/academic calendar
- 11.2 CS curriculum (seen by students)
- 11.3 The importance of getting a good mark for degree seeking students
- 11.4 Important things to take in account (advices from students)
 - 11.5 I have a question or a difficulty
 - 11.6 I want to provide feedback

PRE ARRIVAL STEPS

1.1 DOCUMENTATION TO BRING FROM HOME

- Birth certificate translated into French by a sworn translator (less than 3 months ago) (list of sworn translators* to request from the French consulate in your country)
- Your ID card and/or passport with visa
- Cash
- Your driver's license (if you are planning to use a car in France)

*if you need to get a certified translation of a document while already in France, <u>Science Accueil</u> has a partnership with a platform which puts you in touch with the closest sworn translators to you:

https://www.science-accueil.org/en/administrative-requests/

1.2 VISA

f you are not an EU student, you need to ask for a visa. Visa processing time can be long, so please start the process as soon as possible. The following websites can help you:

• Campus France website, for more information on the different types of visa:

https://www.campusfrance.org/en/the-different-types-of-visas

 Université Paris-Saclay's website (CentraleSupélec is a part of this very big University):

International welcome desk | Université Paris-Saclay

1.3 How to Arrive on Campus?

PARIS SACLAY

AIRPLANE

You can arrive to Paris at one of these airports: Orly, Charles de Gaulle or Beauvais. We suggest planning an arrival at Orly Airport since there is a bus, the 91.10, connecting the campus to the airport. Get off at the stop Joliot-Curie.

The second best choice is Charles de Gaulle Airport where you have to take the train RER B in direction of Saint-Rémy-lès-Chevreuse till Le Guichet station and once there, you have to take the bus number 9 in the direction of Christ de Saclay and get off at Joliot-Curie.

The worst choice is surely Beauvais where you need to take a shuttle (here the link: <u>https://www.aeroportparisbeauvais.com/acces-et-parking/navette-aerobus-paris-aeroport</u>) to Porte Maillot, then the metro 1 till Châtelet les Halles and the RER B in direction of Saint-Rémy-lès-Chevreuse till Le Guichet. Then the bus number 9 in direction of Christ de Saclay and get off at Joliot-Curie.

TRAIN

The biggest train station in Paris is Gare de Lyon, the station is on the RER A and the best route is to go till the interconnection with RER B, at Châtelet Les Halles and take the RER B in direction of Saint-Rémy-lès-Chevreuse till Le Guichet and the bus number 9 in direction of Christ de Saclay and get off at Joliot-Curie. Another big station is Gare du Nord and you can use the route just described with RER B.

FLIXBUS

t will arrive at Bercy station, take the metro 6 in direction of Étoile to stop at Denfert-Rochereau station and take the RER B in direction of Saint-Rémy-lès-Chevreuse till le Guichet and once there you have to take the bus number 9 in direction of Christ de Saclay and get off at Joliot-Curie.

Here there are also some general recommendations: the buses to campus stop passing by around 10 pm so if possible try to arrive during the day to avoid the risk of missing the last bus; take into account that the routes described can take up to several hours! In any case, to track the best route possible download Citymapper or Moovit, it is always updated and will always give you the best route to the campus.

1.3 How to Arrive on Campus?

METZ

TRAIN

Paris is 1h30 from Metz. From the train station, take the METTIS bus line B, in direction of Hopital Mercy Graham Bell station.

Paris is less than 3H from Metz by the autoroute. Leave A4 in the direction of Strasbourg at Metz-Est, then take the direction of Borny, Technopôle Metz 2000.

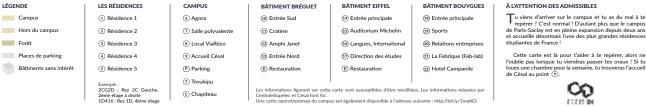


ACCOMMODATION

PARIS-SACLAY

2.1 CAMPUS MAP





L'entraleSu 2.2 Residence - Cesal

There are 6 different Césal residences marked from 1 to 6. Residence 1 is the oldest, cheapest and less comfortable while residence 6 is the newest, more expensive but more comfortable. The best choice, if you haven't met another student yet, is a single room; residence 4 offers the best compromise between cost, size and comfort. Take in mind, that the room will be completely empty (there will be just a bed, a table, chairs and a fridge). If you already know someone who's coming here you can arrange yourself for a colocation (an apartment to share with other people). There are colocations for 2,3 and 4 people; the main advantage is that they will not be empty and that you will have more space. Césal shall contact admitted students to let them choose their rooms. https://www.residences-cesal.fr/ You will have to follow the steps hereby to book your Césal accommodation:

- 1. Create your resident space (if you are studying at CentraleSupélec, please use the @ student-cs.fr email address. Select your date and time of arrival. For students starting their program in September 2023, the starting date of the lease will be August 19th or 20th, even if you arrive later. If you are not asked to select an arrival time, Césal managers will contact you via gestion@cesal.fr to arrange a time with you.
- 2. Choose the accommodation that suits you among those proposed (building, floor, PRM, balcony...)
- 3. Enter your end of lease date (within 11 months of the start date of the lease). Please note that some accommodation must be vacated by a specific date. If the accommodation dation you select is one of these, it will be specified when you make your reservation.
- 4. Upload the required supporting documents to your resident space within 48 hours:
- Identity card
- Proof of schooling for the current year (acceptance letter from CS)
- Proof of home address (Telephone or electricity bill for ex)
- Certificate of home insurance starting on the date of arrival in your accommodation (you can get your insurance from our partner STUDCORP [<u>https://studcorp.com/habitation/]</u>)

• If you are calling on a moral guarantor: rental guarantee certificate (Garantme [https://www.garantme.fr/fr/cesal] offers you the possibility of obtaining a moral guarantor at a preferential rate by entering the code "CESAL" at the time of payment!)

- If you are calling on a physical guarantor (should be a French guarantor): identity document and the most recent tax notice or tax status notice or the guarantor's last 3 pay slips
- 5. Your documents are validated by Césal
- 6. Pay your security deposit and your first rent on your resident space
- 7. Last step: the electronic signature! (rental contract, house rules, direct debit mandate, deposit agreement)

If you have been admitted to join the Paris-Saclay campus, you may ask the PRI (Marisol and Julie) for your housing certificate for your visa application.

RENNES

2.1 CAMPUS MAP



Atour of the campus is provided to each student upon arrival. There are 3 buildings on the premises: the main one is the teaching building, where you'll have your classes and where you can meet teachers and staff. The second gathers the library and the student life room; you'll find the gymnasium and cafeteria in the third one.

2.2 RESIDENCE - LES FOYERS

The residence is independent from the school management but is located on the Rennes campus. <u>www.rennes.centralesupelec.fr/en/residences</u>

These are the different choices of housing: <u>Nos Résidences Étudiantes à Rennes - Les Foyers (sahlm-lesfoyers.com)</u>

Once you're accepted in CentraleSupélec Rennes, a room is pre-booked for you at the residence. In order to validate the booking, you need to contact the residence as soon as possible (pre-booking is only offered until mid-July): residences.etudiants@sahlm-lesfoyers.co Regarding accommodation in the residence, please note that: - the deposit can be paid upon arrival at the residence

- the booking guarantees you a room, but not a specific type of room (you can have a single or duo room depending on availability upon arrival)

METZ

2.1 CAMPUS MAP



2.2 Residence - Edouard Branly

ocated on the Metz Technopôle, near Lake Symphonie, the Centrale-Supélec Residence rents out student housing. You need to contact the residence as soon as possible : residence.edouardbranly@sem-emh.fr

http://residence-edouardbranly.eurometropolemetzhabitat.fr

BUREAU DE L'INTERNATIONAL CENTRALESUPELEC

ALL CAMPUSES

2.3 CAF

financial subsidy that the government helps with CAF is а he rent of room/apartment if you internatioyour even are an student. usually nal The amount you get is between 100 and 200 depending month situaeuros per on vour Just be clear from the beginning, CAF tion. to the application will be your bureaucratic challenge. Theoretically, you have to stay in France for 8 months to have this kind of help. The earliest you do the application the higher the opportunity to receive the money. Keep in mind that usually the application examination process will take at least 3 months (best case scenario). Below, is a list of all the required documents for the application:

- ID or passport
- French Social Security Number (cf. 5.Health) (or your European Health Insurance Card if you have one).
- School Proof of attendance/certificat de scolarité (downloadable on GEODE once your administrative registration will be validated by CentraleSupélec)
- Logement CAF document (This document will be provided by the residence once you arrive in your room don't worry)
- Birth certificate translated into French by a sworn translator (less than 3 months ago)
- Attestation de ressources: attestation-sur-honneur-de-ressources-suffisantes (1).pdf)

The link to the CAF application is the following:

https://www.caf.fr/allocataires/aides-et-demarches/droits-et-prestations/logement. Our advice is to do the application on the very first day you settle in your room.

3.1 CREDIT CARD & SOCIÉTÉ GÉNÉRALE

aving a French bank account is fundamental for many reasons. The BDI has a partnership with Société Générale and with an ID you will be able to open your bank account for 2 euros per year. If you actively use your account you will also have benefits depending on how much you use it. If you come to the integration week of the Bdl, there will be slots duwhich account. However, you will ring vou can open an not your card at the beginning, so you will need to bring cash! have

3.2 CASH PAYMENTS AT THE BEGINNING OF THE YEAR

nce you have arrived at CentraleSupélec, you will be able to contribute to different associations, which gives you access to different services. Below the list of membership fees:

- ViaRézo: 50€ per year or 30€ per semester, for WiFi access in all the Césal Residences
- AdR: 50€, for exclusive access to some parties and to pay less at the biggest parties
- **BDA**: 25€, to join the artistic clubs on campus and to attend the organized by the **BDA** Club) events (Arts
- **Musics:** 12,50€ per semester, allows access to the music rooms. Requires prior BDA membership
- BDS: 50€, to practice a sport in a sports association and to have a sport T-shirt
- **Promotion sweater:** 40€, to find love easier in Paris ;)

4,5€,

- WEI: 187€ + 100€ deposit, to participate in the Engineering Program Integration Week (WEI). Please note that some non-degree seeking students are unfortunately not allowed to attend
- **BDE:** *75*€ it is the student council. For your whole time in CS, to join some of the 35 BDE clubs, pay less for big parties in Paris, and have exclusive prices for some trips in Europe

а

have

• Lunchbox IMPACT:







to





lunchbox

reusable



eat

outside





to

MONEY

3.3 IZLY



https://www.izly.fr/

zly of making contactless With is а way payments on campus. Izly, with your smartphone student you can pay or your card. Izly will firstly send you an email on your personal email address (registered on messervices.etudiant.gouv.fr). If not, on your student email address (upon registration at CentraleSupélec). You will then be redirected to Izly.fr to activate your online account. Haven't received an activation email? Please go to а Crous counwrite visit Izly.fr, or email to assistance-izly@crous-versailles.fr ter, an

3.4 COST OF LIVING IN FRANCE

This is an estimation of your expenses per month:

Accommodation (before the CAF reduction)	450 €	
University restaurant (Crous) 3.3€/meal	3.30x 40 meals = 132€	
Groceries	78€	
Personal expenses (laundry, sanitary products)	50€	
Transports, phone and wifi	ELEC 50€	
Other (health, emergencies)	40€	
Total expenses	800€/month	

If you're planning to go out in Paris (still for Tinder dates) count a little more ;) The cost of living may be a little lower in Rennes and Metz.

PARIS-SACLAY

his campus is located on the Plateau de Saclay, which is around 20 km to the South of Paris. Given its somewhat remote location. it is important to be aware of the different transport options. Also if you want to know Paris like the back of your hand (or if you are a Tinder date amateur), you can buy а Navigo Pass ImagineR for one year which 365€ (it's really if you go there often, ticket costs one way а costs around 5€, do you plan to go to Paris more than 35 times?)

If you take the Complémentaire de Santé Solidaire Gratuite-CSS. (cf. 5. Health), you may be eligible to the Carte de Transport Solidaire which costs 18€ /month (same benefits of Pass Navigo ImaginR):

4.1 BUSES AND RER

BUSES

public mean of transportation that 'he only directly serves the cam-There 3 bus pus is the bus. are stops on campus: Moulon, Jo-CentraleSupélec liot-Curie and and hopefully а metro station by 2026

The following bus lines pass through Moulon and Joliot-Curie stops:

Bus 9: in direction to Les Ulis reaches Ulis 2, a big shopping center (in 30 mins). On the way, it stops at Le Guichet, which is the closest RER station leading to Paris or to Orsay, the closest town. Frequency: During weekdays it runs from 6 am to 11 pm and the intervals vary from less than 15 mins in rush hours (beginning and end of classes) to 30 mins later in the afternoon and evenings. During the weekends it runs from 8 am. to 9 pm. and the intervals between buses become more irregular, reaching even 1h.

91.06: from Bus This line through campus several universities qoes ENSTA, Telecom...) (Polytechnique, and reaches Massy-Palaiseau. This town has different supermarkets, restaurants, а RER station and а TGV station. Frequency: During weekdays it runs from 7 am. to 7 pm. with a frequency of less than 10 mins between buses. And during the weekends from 6 am. to 11 pm. approximately but the frequencies become of around 30 mins between buses.

similar the Bus 91.10: This bus line has а itinerary to the 91.06 in beginning (reaching Massy) but all the Paris-Orly Airport. goes way to

Frequency: 1h between buses.

Bus 11: passes through CentraleSupélec bus stop, with 30 mins intervals between buses. It reaches the main part of the town Gif-sur-Yvette.

Les navettes: <u>http://www.paris-saclay.com/vivre-ici/mobilite/les-navettes-418.html</u> Free shuttles around Gif-Sur-Yvette. Navette **M** joins Joliot Curie to Gif Sur Yvette Center.

THE RER

The Réseau Express Régional, commonly abbreviated RER, is a hybrid commuter rail and rapid transit system serving Paris and its suburbs. It connects the Paris metro system to the towns and around it. The closest stations are Le Guichet and Massy-Palaiseau, which are on line B of the RER. This line reaches Paris at Denfert-Rochereau, Notre-Dame and Châtelet and both Airports, Orly and Roissy.

Frequencies: They can be rather irregular. Normally the interval between trains is around 10 mins but there are often delays, strikes or other irregularities so it is recommended to always travel with a time margin. Also the RER trains don't always make all the stops, you should check in the station which stops each train makes before taking it.



<u>APP</u>

To plan your trips, google maps might suffice. However, many students prefer to use **Citymapper** (<u>https://citymapper.com/paris</u>) or **Moovit**, which are much more accurate with the schedules of the buses.

Bonjour RATP is an app dedicated to transports in the Paris area.

Fares

There are multiple options:

Single trip: from $2.1 \in$ (within the city) to more than $5 \in$. Daily pass: $8.45 \in$ Weekly pass: $30 \in$ Monthly pass: $84.10 \in$ Yearly pass: Students Imagine R. $365 \in$. Weekend pass (under 26): $4.60 \in$

Going to Paris

you want to go to Paris, it is necessary to go to either Le Guichet (using Massy-Palaiseau (using the 91.06 bus 9) or or 91.10 buses). Follow the indications of your apps to see which option is faster. Then you should take the RER B direction north. If you want to go to the center, stop at either Notre-Dame or Châtelet. For destinations a bit further away, you should take the metro after the RER. An average trip takes around 1h 15 mins (if you are going straight to Châtelet the trip can be made in 1h, if you are going elsewhere within Paris it can take a bit more than 1h and 40 mins).

4.2 CLEM MOBI

A nother interesting alternative is the app Clem Mobi. With this app you will be able to rent electric cars for short periods of time. Several cars, located within the campus, can be rented, for the price of $7 \in$ for 1h and $31 \in$ for a whole day. It requires you to register your driver's license and the car must be returned to the same spot it was picked up from. https://paris-saclay.clem.mobi/

RENNES

4.1 BUSES AND METROS

THE STAR NETWORK

STAR is the company handling transports within Rennes City (www.star.fr)

rechargeable tickets or use a can buy monthly prepaid card ou (depending on how often you use the transports it can be cheaper). Subway line B allows you to go from the campus to the city center in less than 15 minutes. Use the ATALANTE stop, less than 5-minute walk from the campus. There also are buses going from the campus to the city center (n°C4) The STAR public transport network is made up of the metro line and 149 bus routes, and serves all the Rennes Métropole area. The bus routes within the city itself are organized around the metro, which crosses Rennes from north-west to south-east via the city center. The out-of-town bus routes serve the whole of Rennes Métropole.

Schedules

The metro and the seven main bus routes (C1, C2, C3, C4, C5, C6 et 9) run from about 5.20a.m. to 12.30a.m. (Monday to Saturday), and from 7.30a.m. to 12.30a.m. on Sundays and public holidays. There is an extended service until 1.30a.m. on Thursdays, Fridays and Saturdays. All the other routes run from about 6.30a.m. to 9p.m. Two 'Star de nuit' lines run from 2a.m. to 7.30a.m. from Wednesday evening to Sunday morning.

On Friday and Saturday nights, buses leave the center of Rennes at 11 p.m. and 12.30a.m. to go to Rennes Métropole's towns and villages.

Fares

CENTRALESUPELEC

ticket costs €1.50 for one hour transport, ach а and is valid throughout the whole STAR network. A book of 10 tickets costs €14.50, and a weekend 'pluriel' ticket for 2 to 5 people costs €5.00. Each metro station has one or more automatic ticket machines where tickets can be bought. If you regularly use the bus and metro to get around, it is cheaper to buy one of the various types of season tickets as well as the various ticket options (Korrigo - annual, monthly, or weekly) from one of the STAR offices.

4.2 BICYLCES

VÉLOS STAR

t is the self-service bike rent system offered by Rennes Métropole. Most of the 83 or so docking stations and 900 bicycles are located near metro stations, bus and coach stops, and the railway station. Rent a bike, ride it where you like, then return it to any docking station. The first 30 minutes of any Vélo STAR ride are free. You can pay for 24 hours, 7 days, or one year, according to your particular needs. If you want to take out a yearly Vélo STAR subscription, it will cost you €22/month if you are already a STAR season ticket holder, or €33/month if you are not. you only want to use Vélo STAR lf every now and again, short-term €5 for 7 days. membership is possible. This 24 costs €1 for hours and further information: Tel. (+33) 09 69 365 For 007 / levelostar.fr.



METZ

4.1 TRAIN

<u>TGV</u>

Metz has two main train stations: Station of Metz City or station Lorraine TGV (shuttles connect the TGV station to the station of Metz City)

https://www.transdev-grandest.fr/uploads/navette.pdf

lf students intend traveling lot in highly а France, it's adon visable subscription 79€/month. to **TGVmax** for get а

4.2 BUSES

LEMET is the company handling transports within Metz City (https://www.lemet.fr) There are two main bus lines in Metz: the Mettis A and Mettis B. Both of them have a good circulation schedule and the waiting time between buses will hardly ever go over 20 minutes during weekdays. They have lower circulation during weekends, so it's important to account for

4.3 AIRPORTS

Aéroport Nancy-Metz https://lorraineairport.com

For international destinations: International Airports:

- Luxembourg (one hour car)
- Paris Charles de Gaulle (TGV direct Paris CDG Lorraine TGV)
- Francfort/Allemagne (2 hours car)

HEALTH

5.1 Social Security (Health Insurance)

For this matter, it is easier for EU students (cf. below: If you come from an EU country).

We really recommend everyone applying for Ameli because it is the quickest way to have social security and health cover, plus it will speed up your CAF application. The process would be easy since the required documents are the same as for the CAF. All the documents needed are listed in the CAF section.

Registration with the French Social Security is mandatory and free for all students.

We would highly recommend that everyone registers upon arrival: this procedure takes time, and there are several documents to upload. The sooner you get your Social Security number, the sooner you can claim for your rights, which include reduction of up-to 70% of your bills depending on the doctors' and pharmacies' rates.

Below is a list of all the required documents:

It is strongly advised to upload all your documents at the same time.

- Your French postal address
- The starting date of your schooling in CS
- A national identity card or a passport
- Visa or residence permit (if you need to know what's the process to obtain it, you can either contact the French consulate of your country or find the required information on the website

https://campusfrance.org, in the section Campus France)

- Proof of Attendance from CS (from GEODE).
- An IBAN from a French bank account.
- Birth certificate (sworn translation)

What should I do after receiving my number/being affiliated ?

• I have succeeded in being affiliated

You can then download your temporary certificate from your personal space on the same website (<u>https://etudiant-etranger.ameli.fr/</u>). It allows you to declare a treating physician (*médecin traitant*) when you have a medical appointment in France. Most importantly, it allows you (**and we definitely advise you to do this, because it's extremely important**) to subscribe to complementary health insurance (cf. 5.2) in order for you to reduce the fees that you'll have to pay on your own. The "Assurance maladie" (Health insurance service in French) covers only part of the total costs.

I have succeeded in getting my number

You can then download your temporary certificate from your personal space on the same website (<u>https://etudiant-etranger.ameli.fr/</u>). You'll also receive a form that has to be filled and sent back in order to apply for your Vitale Card. Finally, and **it's highly recommended**, we suggest you to open an ameli account to access and follow up with all health-related procedures. To do so, go back on the page <u>https://etudiant-etranger.ameli.fr/</u> and scroll down a bit until you reach this section

Dès votre immatriculation (certification du numéro de sécurité sociale) :

- vous pouvez télécharger votre attestation définitive depuis votre espace personnel sur le site etudiant-etranger ameli fr :
- vous recevez un formulaire à compléter et à renvoyer afin de demander votre carte Vitale.
 Plus d'information sur la carte Vitale et l'importance de sa mise à jour ;
- vous pouvez <u>ouvrir un compte ameli</u>. Vous pouvez aussi télécharger l'application mobile du compte ameli. Le compte ameli permet de suivre ses remboursements, modifier ses informations personnelles, poser ses questions via ameliBot, le chatbot de l'Assurance Maladie etc. En savoir plus sur le compte ameli.

Click	on	"ouvrir	un	compte	ameli"	(=	open	an
ameli	account	in	French).	Normally,	this	page	should	open

lci, vous accédez à v	otre compte ameli
Wards hadness with reinflow premiers effectively with chima	
	15 8
	A MARKED AND A MARKED A
Venus avez déjà un compte amet les un role donté par vene Canon	West martel pas be complet and
Currented vous	Dress youry company

Then click on the white button on the right side "créez votre compte". This page opens

	0		
Nom de familie (sans prénom) : •	L		Ø
Mon numéro de sécurité sociale : •		C	
Ma date de naissance : +	g/mmvaaaa		
Mon code postal : *	0		

Fill the gaps with your personal information. For the section "code postal", the number to give is **91000** for **Gif-sur-Yvette**, **35000** for **Rennes** and **57000** for **Metz.** Then click on "continuer" you'll be asked to fill in the last digits of your IBAN, and the eleven last digits of your number.

In the following part, we assume your IBAN number and your Vitale Card number are recognized:

You can then click on "continuer", then you have to tick "oui, j'accepte". You're asked to choose a password, **try to remember it well**! Fill this password within the two blank spaces. You can continue and fill the gap "saisissez votre adresse email" and "je confirme mon adresse email" with your email address. Right below, tick the "yes" button, and then put your phone number in the last blank space. The rest of the button is about how the organism responsible for French Health Insurance can send you promotional information; thus fill this as you want. You can continue and open your mailbox on your email account to receive the email the website will send you to finalize the process. **Watch out, the latter is only available for 7 days!**

In case you come from an EU country or Switzerland:

EU students don't need to apply for French Social Security, the European Security Card allows you to access healthcare and be refunded by your country's healthcare system. If you don't have it, you can ask for it from your home healthcare system. **More details here (government website):**

https://www.etudiant.gouv.fr/en/social-security-your-medical-expenditure-coverage-217

In case of any issue with these procedures, we advise you to ask for help:

For Paris-Saclay campus: <u>https://gate.paris-saclay.fr/</u> For Rennes Campus: <u>https://cmi.univ-rennes.fr</u>

5.2 COMPLEMENTARY HEALTH INSURANCE

t is highly recommended to subscribe to a complementary health insurance to cover the medical expenses not covered by the French Social Security (30% approx). Students can apply for the Complémentaire de Santé Solidaire (CSS), which is FREE OF CHARGE: <u>https://www.complementaire-sante-solidaire.gouv.fr/</u>

(In addition to being free of charge, another advantage of La Complémentaire Santé Solidaire is that it enables you to apply for the <u>Carte de Transport Solidaire</u> (equivalent to the Carte Imaginaire), which costs €18. Further information in section 4. Transport).

5.3 THE CLOSEST HOSPITALS AND PHARMACIES

Below are the most useful phone number in France:

- 15 (if you have a French phone number) or 112 (european emergency number): SAMU/firefighters
- **17**: police
- 18: firefighters

PS: Firefighter intervene for health emergencies in France as well as for fire emergencies

Also, wherever you are, if you need to see a doctor you can try tele-consultation.

PARIS-SACLAY

N ow if you get sick or have any health-related issue, there is a doctor on campus (Yann LE GOFF: yann.le-goff@centralesupelec.fr) but keep in mind that he's not always immediately available and he takes 25€ for a few minutes. So in case of emergency, it's better to go directly to the Orsay hospital, reachable in 10 minutes with the Bus 9 in the direction of Les Ulis 2. We also point out that the social security you'll get through Ameli only covers basic medical care so try to get the max amount of information before doing a special treatment or an intervention.

Fortunately, there's a little but convenient pharmacy just in front of the bus stop Joliot-Curie which is 20m far from residence 4A (told you, convenient ^^). For bigger injuries (and we hope there'll be none) the Orsay hospital will be the best solution possible.

RENNES

• If you need to see a doctor:

You can make an appointment at the Student Health Service SIMPPS located on the campus de Beaulieu (02 23 23 55 05); it's free and dedicated to students. More info -> <u>https://sse.univ-rennes.eu/ressources/campus-de-beaulieu-rennes</u>

Closest hospitals:

Hôpital privé de Cesson-Sévigné (3 Rue du Chêne Germain 35510 Cesson-Sévigné) Centre Hospitalier Universitaire – Pontchaillou (2 Rue Henri le Guilloux, 35000 Rennes)

• Pharmacies:

There are several pharmacies within walking distance of the residence.

METZ

Hospitals:

- CHR Hôpital de Mercy (1, allée du château 57530 Ars-Laquenexy)
- Hôpitaux privés de Metz « Robert Schuman » Rue du Champ Montoy 57070 Vantoux

Pharmacies : There are several pharmacies within walking distance of the residence/campus.

5.4 CENTRALESUPÉLEC HEALTH AND SGBV SERVICES

n case of Sexual and Gender-Based Violence (SGBV), many information will be delivered by school associations Capèse or Pascal at the beginning of the year. The most important contacts are:

- France victimes: 01 80 52 33 86
- Capèse: 07 64 36 61 58
- Persons of the administration in charge of Sexual and Gender-Based Violence (aline.faes@centralesupelec.fr and alexandrine.urbain@centralesupelec.fr)
- SOS-Homophobie: 01 48 06 42 41
- Nuances (LGBTQ+ CentraleSupélec association)
- Pascal (CentraleSupélec Association dedicated to security prevention)

PARIS-SACLAY

CentraleSupélec offers completely free appointments with the school's psychologists who can be contacted with the email address psy@centralesupelec.fr. Cesal also has a dedicated therapist you can contact by email at isabelle.zakia@cesal.fr. If you need some medical services we advise you to contact the person in charge of secretary's office (Ms. MOREIRA DA SILVA) celine.dasilva@centralesupelec.fr so that she can propose an appointment with the school's physician (yann.le-goff@centralesupelec.fr) or with the school's nurse (elodie.bouvet@centralesupelec.fr).

RENNES

You can get a free appointment within the campus with a psychologist on Thursdays (12.30-2.30pm). Please write to alisonprioult.psy@gmail.com (Office 219)



PARIS-SACLAY

6.1 CLOSEST SUPERMARKETS

The main supermarket on campus is Intermarché, located right next to residence 4 where you can find most of the food products you need. The prices are fairly expensive though. Another option is the Carrefour located at Les Ulis shopping mall. It is way bigger and it has cheaper options. It is useful for big shopping sprees but it is located 30 minutes away from campus by bus or 10 minutes by car. There is also a grocery store on campus called La Miam Locale that sells local and organic products that are therefore less polluting. Finally, there is also a bakery: "Boulangerie OCT Tradition"

6.2 EATING AT CENTRALESUPÉLEC

here are two main Universitary Restaurants (often called RU) on campus that are open from Monday to Friday. A meal costs 3,30€ for students.

RU Eiffel

Located right at the heart of the Eiffel building, it is open from 11h30 to 13h30 and then from 18h30 to 21h00. It is the only open RU at dinner time, so you will probably find yourself going there guite a lot if you have below average cooking skills and want to eat something other than pasta for dinner. It is worth mentioning that the only payment method accepted at dinner time is the Izly application, so you will have to install it. It happens that this problems, application has if it is vour case, vou can recard load vour Izly account by credit don't worry ;)

RU ENS

Located at the ENS Paris-Saclay, about 3 minutes away from the Eiffel building. This RU is only open from 11h30 to 13h30. It is usually less crowded than the RU Eiffel if you go there right after your morning classes that finish at 11h45.

BUREAU DE L'INTERNATIONAL

RU lieu de vie

We know we told you there are only two RUs on campus but there is a third one actually, the RU Lieu de Vie. A 5-minute walk is enough to reach it, but very little information is known about this place since almost no one from CentraleSupélec really goes there. There are rumors that they serve french fries on fridays but that hasn't been verified as far as we know, we guess you will have to find out for yourselves.



from the RUs, there are other restaurants part many on camweekends pus where especially during the you can eat, when RUs closed. Some of are the most popular ones among students are:

FO Pizza

This pizza restaurant is the go-to place for many students. Their pizzas are tasty and cooked in a wood-fire oven. Prices are actually not bad.

Casa Streat

This is the other big pizza place on campus. It is a food truck. Their pizzas are a bit smaller than FO's but they are a bit cheaper and quite good. The opinions are divided as to which pizza place is better between FO and Casa Streat. We would advise you to try both and then pick your side.

O'9 Poke

O'9 Poke is a place where you can eat Poke Bowls. You can choose the type of rice, meat and vegetables you want. If you find the right combination of ingredients it can be delicious.

Yucai Sushi

Yes, there is a sushi place on campus. The sushi is good but expensive and the serving time is very long. If you are a sushi fan you can give it a try.

RENNES

6.1 CLOSEST SUPERMARKETS

There are several supermarkets of different sizes within walking distance of the residence including a huge one at around 10 mins. But you can also get around the city using the bus or subway, it's not far!

6.2 EATING AT CENTRALESUPÉLEC

There is a cafeteria on the premises, it's open Monday to Friday from 11.45 am to 1.45 pm. You can access it with your student card (IZLY) that will be delivered to you as soon as possible. You will have to charge money on your card to pay for your student meal (you can do so at the canteen counter).

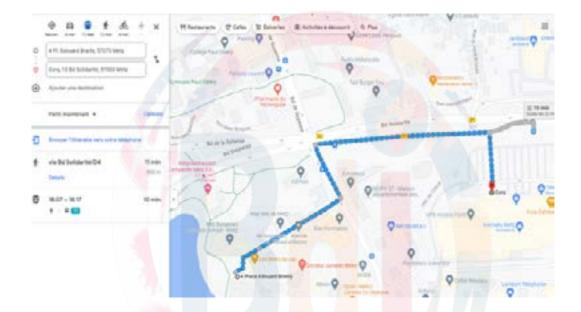
In the meantime, you can still access the cafeteria by giving your name (and paying your meal).



METZ

6.1 CLOSEST SUPERMARKETS

The closest supermarke CORA. Most students do their grocery shopping there.



6.2 EATING AT CENTRALESUPÉLEC

The building has direct access into the CROUS located next to it, which is only open for lunch, however there's also the CROUS Technopôle not much further away which is open during the evenings. The cafeteria disposes of a microwave, that some people use to heat their food.

CENTRALESUPELEC

7.1 Associations

Warning: CentraleSupélec has a very big associative life but it can often be harmful because students invest too much time in it and are influenced by their friends. From our experience, you should keep in mind to always have pleasure in what you do and not to suffer from an associative work overload.

PARIS-SACLAY

Below is the "Plaquette Alpha 2023" where all the associations, clubs, and sports are detailed.

https://bit.ly/PlaquetteAlpha2023

LIVING ON CAMPUS

RENNES

The Student Union of the Rennes campus has the role of animating and enhancing student experience. Activities such as outings, barbecues, and inter-school parties through their partnerships with other schools in Rennes are organized to enrich campus life. Numerous events are planned to create a vibrant atmosphere on campus. Here are some of the associations existing in CS Rennes:

Renx is the association that provides sound and lighting for campus parties, nightclub events and also parties organized by other schools. With Renx by your side you'll make exceptional memories that will be cherished for a lifetime.

BDS (Bureau des Sports) is the association that organizes sports events, facilitates training sessions with other schools, and provides students with access to campus sports facilities.

BDI Rennes the association that welcomes international is students on the campus and organizes exchange Rennes that events during the whole year with the goal to integrate internationals into campus life.

Breizh BreaCS is the association that takes advantage of weekends to introduce you to the wonders of Brittany.

LIVING ON CAMPUS

7.2 Sports

You can always check <u>https://www.cs-sports.fr/</u> to look at the different sports you can sign up to.

f you are a double degree student, you are obliged to sign up for sports. You have two options:

AS sports more competitive, and most of them require are you to practices and competitions undergo some to be selected at the end. EPS sports are not selective at all. You can choose among Badminton, Climbing, Cardio-training and Ping-pong.

exchange lf you an student, you are not required sign are to up for sports, however, you can always join if you'd like to!

If you arrive at CentraleSupélec in September, there's going to be а full tour day dedicated to getting know the different to sports on campus.

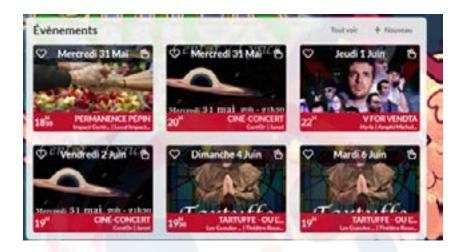
7.3 STAY TUNED FOR WEEKLY ACTIVITIES

BDE Newsletter: Apart from getting informed of the different activities happening on campus through WhatsApp groups, you'll also receive a BDE Newsletter at the beginning of each week detailing the various activities for the upcoming week.



LIVING ON CAMPUS

LinkCS: You can always check LinkCS where you'll also find all the activities happening on campus.



7.4 WHAT TO DO ON WEEKENDS

RENNES

The campus is located on green premises allowing you to do sport outside (there are workout installations) or even to have a BBQ! The campus is 15 minutes away from the city center with plenty of activities, and 1h away from the coast (by train) so you can easily enjoy the seaside! The CMI also organizes trips; please check their website to see the dates and bookings.

METZ

he campus is situated in a park by a lake. So you can do sports outside and have a BBQ! The students that have easy access to transportatraveling or visiting the tion eniov other campuses. In the city, during the weekends, there are often events taking place in the «Coppé». You can also go to the downtown to enjoy the nightlife, the bars there are open until 2am and there are even some clubs that stay open past that. There sport events that organized for students. are some are lf vou're into soccer, there's also the FC Metz stadium the in city.

https://www.tourisme-metz.com/fr http://www.tourisme-metz.com/fr/les-grands-evenements.html www.mairie.com/activite-culturelle/metz-57-v.html

8.1 Accounts

Normally if you are a student at CentraleSupélec, you are supposed to have a CentraleSupélec account, with a login in the form of *firstname.lastname@student-cs.fr*. This account is really really important. We advise you to check your mails on this account at least one time per day.

CentraleSupélec Also. mailbox, on vour you proinvitation bably received to ViaRézo an create а association of ViaRézo is students that provide Wiaccount. an and Ethernet for all Césal buildings and other services. Fi The login the form of 2023 + last name + 2 first letters of first name. This is in will is also because it alaccount really important students. websites hosted low you to loq in to many by

You can also have at this moment another CentraleSupélec account with a login that is not an email. We advise you to keep the login and the password, but these are not very important and you won't use it every day unlike the others.

8.2 WEBSITES AND APPLICATIONS

First, there are many websites and applications that CentraleSupélec gives you at the beginning of the year. In order not to collapse under the amount of websites, we'll show you which ones are useful and why.

School Websites

MyWay (<u>https://myway.centralesupelec.fr/</u>): this is like the hub of every website of CentraleSupélec. Basically, you can access every website thanks to this website. This one must definitely be in your favorites ;).

Edunao (<u>https://centralesupelec.edunao.com/my/</u>): this one is also very important, maybe the one that you will use the most. It hosts all the courses that you have in CentraleSupélec. Also, if you have to do graded homework, there is a 99% chance that you have to upload it on this website.

Geode (<u>https://geode.centralesupelec.fr/CS/</u>): Try to complete it before your arrival. You need it sometimes to download your schedule on your phone, to claim your absences or to access your school certificate. You can go on this one by MyWay, so we advise you to only keep MyWay in mind at the beginning.

ResaCS (<u>https://resa.centralesupelec.fr/</u>): this one is not directly known by students but it is very convenient. It allows you to book CentraleSupélec rooms to work in during the day (from 7:00 am to 11:00pm). This one is also on MyWay.

DIGITAL LIFE ON CAMPUS

School Application

Campass: this is a must have. You can easily see your grades and your schedule on it. We strongly advise you to install it before coming to France. Also, the tool "Campus map" is very efficient at the beginning of the year. We highly recommend it.

Other websites

NoFist (<u>https://nofist.viarezo.fr/</u>): this is a website created by the students where you can find many course related documents that are not available on Edunao. This is often some useful content such as revision sheets very well explained.

Pics (<u>https://galerie.pics/</u>): you will experience incredible moments at CentraleSupélec and fortunately some students are devoted to keeping them as pic-tures. You have normally seen some of their incredible photos in this guide ;)

LinkCS (<u>https://linkcs.fr/</u>): this is like a social media only for CentraleSupélec students. You can see everybody's name, profile picture and associations on this website. Also, there are a lot of events announced on this website; it is useful to see what happens in the week!

Other applications

Lydia: It has already been explained in part 3 about money but this application is very useful to pay for any service proposed by students. We strongly advise you to install it before coming to France.

CS Events: this application is used by associations during "special" weeks. If you are on campus in September, you can use it to be easily aware of what is happening during the two weeks of integration.

8.3 INTERNET

When you arrive on campus, you can directly buy internet for your home to Via-Rézo. The price is around $50 \in$ for the year and $30 \in$ for 6 months. **Be careful, this works only for Césal residences!** By paying this membership fee you can also receive an Ethernet cable and $2.5 \in$ on your printing balance at ViaRézo.

In CentraleSupélec buildings, you can connect directly to "Eduroam" with your CentraleSupélec account (the same that you use to connect on MyWay).

8.4 SUBSCRIBE TO A FRENCH MOBILE PLAN

ven CentraleSupélec **WhatsApp** if almost all students use or Telegram campus, you need to have your French number. on own There four telecom French suppliers: Orange, SFR, Bouyques are big Telecom and Free Mobile. The cheapest is Free Mobile by far. It is good but if you really want to have better customer service and a better connection you can go to Orange.

8.5 PRINTING ON CAMPUS

You will soon be ale to print your documents at the new Paris-Saclay Lumen Learning Center https://www.lumen.universite-paris-saclay.fr/en. No worries if the printer is broken or you just don't understand what the sign is talking about, you can also go to ViaRézo's local in residence 2C (see the campus map in part 2) to print your documents. This method only works in **the campus of Paris-Saclay** and requires you to upload your documents on <u>https://webprint.viarezo.fr/</u> before going to ViaRézo's.

9.1 PC SECURITY

PARIS-SACLAY

n terms of access, the Césal residence buildings are all secure. To gain access, you need either a code or your room card. Security guards called AS for Agents de Sécurité (Security Agents) are on duty 24/7: they regularly patrol the campus and make sure there's no disturbance at night in the residences. They carry out the tasks required to protect residents, including fire prevention, fire safety awareness and personal assistance, basic maintenance of fire safety equipment, alerting and receiving emergency services, public evacuation and early intervention in the event of fire: in short, they are some sort of supermen. Dressed in red, you're sure to recognize them. They're friendly and understanding, and if you lock up and forget your card, they'll kindly open the room for you after checking your identity, but be careful not to become a regular, or they'll start lecturing you.

between the 4CD 4CC They are based in front of the Agora and residences, and also be contacted by telephone on 06 69 94 10 88. can

RENNES METZ

or Rennes and Metz, access to the buildings is by student card or code. There are guards at the entrances to the campuses, and the school has its own security guards on campus too, unlike Gif, where the residence has its own security guards, but the school's do not intervene. In short, there are no supermans in red, but that doesn't make less safe. For Rennes, access the the campus any to campus is always on feet and access to the school buildings is free from 8am to 8pm. free You need to your card from 8pm to midnight and use weekends from 10am to 7pm to on access them. present the premises during Security the restricted guards are on ac-(evenings during the weekend from times only and 10am 7pm). cess to

9.2 Emergency Numbers

ere are the most useful phone number in France:

15 (if you have a French phone number) or **112** (european emergency number): SAMU/fire-fighters

- **17**: police
- 18: firefighters

9.3 WHO TO REACH IN CASE OF EMERGENCY

cellule-accompagnement@centralesupelec.fr (for the 3 campuses) marisol.verstraete@centralesupelec.fr (for the 3 campuses) psy@centralesupelec.fr (free appointments with the school's psychologists) isabelle.zakia@cesal.fr (Cesal's psychologist)

FRENCH LANGUAGE

We advise you to work on your French if you are not that comfortable with it yet. In fact, a lot of international students struggle at the beginning because even though everyone speaks English here, the common language is French at the end of the day. Therefore, you should try to practice as much as possible, at your summer school, or even at your home. You will see, once you are here, that your French will improve very quickly. We know it can be tempting to stick to your native language or to speak English, but if you really want to get in touch with French people and understand what's going on around you, French is the way to go.

10.1 CAVILAM ALLIANCE FRANÇAISE À VICHY

Our partnership with <u>CAVILAM</u> allows students expected at CS to follow intensive French courses with very good financial terms and conditions. We advise students to stay at CAVILAM at least 3 weeks (7-25 August 2023). You will find the CAVILAM flyer here attached. Please, don't hesitate to get in touch with them: mlepron@cavilam.com.

10.2 BASICS

CentraleSupélec's engineering program is based on mathematical and physical concepts, with a very fundamental approach to these subjects. To better approach this program, CS has set up the BasiCS: a Summer School that will help you acquire the fundamental concepts in these subjects. The Summer School on Mathematics and Physics will be offered by Centrale-Supélec between August 7 and 25 at the CAVILAM Alliance Française for all students registered at Cavilam. You will be automatically registered at the BasiCS if you are registered at CAVILAM. The BasiCS will have no cost for you, however, the French training provided by Cavilam as well as the accommodation will remain at your expense.

NB: BasiCS is specially recommended for Double-Degree students.

FRENCH LANGUAGE

10.3 FRENCH SLANG

rench students often speak with "verlan". The principle is to speak backward. For example, instead of saying "fou" (crazy), you can say "ouf". Same for "femme" which becomes "meuf". It can be a little confusing at first, but you'll get used to it really fast. Here slang will are some acronyms and terms you CS should definitely always hear in and you know:

- SG: shotgun, which is the way to claim something that you want. Whoever said it first, gets it. As you will see, everything in CS is on shotgun.
- **PAPS:** (premier arrivé, premier servi) First-come, first-served. It is this same as shotgun.
- CM: (Cours magistral) Lectures
- **TD:** (Travaux Dirigé) Tutorials
- **TP:** (Travaux Pratique) Pratical work
- QCM: (questionnaire à choix multiple) Multiple choice test
- wsh: (wesh) a surprise sound
- **ouf:** same as "fou" (crazy)
- Live: Right now (ex : Venez live = come right now)
- «Rester branché» : stay plugged. In other words, stay tuned when « it's live».
- Barspé: meal served by students
- Tkt: (t'inquiète) which means «don't worry'
- Carrément: it means "really" or a really strong "sure !"
- Je suis chaud: it literally means "I'm hot" but be careful, because it stands for "I'm really eager to do what you say"
- GPA: 'Gentil Première Année' in French, which stands for Nice First-year Student
- GDA: I let you guess this one
- **RDV**: a meeting (un 'rendez-vous' in French)
- MDR: («mort de rire»), means dying of laughter. Often used by texts to say that something is funny.
- **PTDR:** («pété de rire»), means exploding of laughter.
- Depaps: means that you won't come (example: j'ai depaps le cours d'anglais l haven't been to my English lecture)
- Bde tocard: a really nice slogan to laugh at the Student Council
- Nickel: Means the same as «perfect»
- AdR: (Association des Résidents) The association in charge of the organisation of parties
- Nano: smaller AdR parties
- Bang: big AdR parties
- Mec/Meuf: guy/girl
- Rattrap / Rattrapages: retaking exams
- Partiels: exams

11.1 HOLIDAYS/ACADEMIC CALENDAR

1st and 2nd year:

The academic year 2023/2024 classes will begin on September 4th and continue until June 14th. Students will have the opportunity to extend their studies during the reexamination period, which will last until June 28th.Don't buy your flights back home before being sure you won't have any reexaminations. During the year, there will be several holiday periods:

	Holiday periods - 1st and 2nd year - AY 2023/24				
	Rennes	Paris-Saclay	Metz		
Toussaint	Oct 28, 2023 - Nov 5, 2023	Oct 28, 2023 - Nov 5, 2023	Oct 28, 2023 - Nov 5, 2023		
Noël	Dec 23, 2023 - Jan 7, 2024	Dec 23, 2023 - Jan 7, 2024	Dec 23, 2023 - Jan 7, 2024		
Hiver	Feb 24 - Mar 3, 2024	Feb 17 - Feb 25, 2024	Feb 24 - Mar 3, 2024		
Printemps	Apr 20 - Apr 28, 2024	Apr 13 - Apr 21, 2024	Apr 20 - Apr 28, 2024		

3rd year:

The academic year 2023/2024 classes will begin on September 5th and continue until April 19th. After that, students will begin the 6-month internship (mid-April until late September approximately). The internship defense will be scheduled in October or November 2024. Holiday period: Dec 23 - Jan 7

When the course starts, we highly recommend you to go on edunao.cs (<u>https://centralesupelec.</u> <u>edunao.com</u>) and see all the calendars posted, one of them includes details about classes and exams you are going to have each day, so it is very important for you to see it if you want to be well organized.

11.2 CS CURRICULUM (STUDENTS POINT OF VIEW)

lith a heavy focus on the treatment of complex systems, the curriculum higher levels demands in mathematics and physics. In order to adapt to the diversity of students profiles, a variety of measures were put in place, allowing students to acquire notions gradually and at their pace: own Reinforced teaching methods and tutoring •

- Reinforced teaching methods and totom
- Support for the professional projects
- Personalized student supervision
- BasiCS: The Summer School on Mathematics and Physics offered by CS during Summer at the CAVILAM Alliance Française. You will be automatically registered at the BasiCS if you participate at CAVILAM.

11.3 THE IMPORTANCE OF GETTING A GOOD GRADE FOR DEGREE SEEKING STUDENTS

f you come for the Double Degree 1st and 2nd year, when you finish 1st year you will be asked to choose your next Challenge Term, but this assignment is made by ranking (people with the better marks choose first, and usually students want to stay on Gif). That's why we encourage you to tackle this course with motivation and study from the beginning.

If you want to have a good ranking, you normally need an average grade of 12.5 or 13 out of 20 in this matrix.

WARNING: note that some learning agreements oblige you to take some electives in second year that are not available in other campuses than Paris-Saclay. If you have low grades you take this risk not to respect these learning agreements.

STUDIES

11.4 IMPORTANT THINGS TO TAKE IN ACCOUNT (ADVICES FROM STUDENTS)

t's crucial to understand the grading system and how it can impact your overall grade. In many subjects of the engineering programme, a significant portion of the final grade is often determined by a continuous mark. This mark, usually comprising 20-30% of the total mark for international students, holds tremendous potential to bolster your final score (a max of 6/20 already!!!). For the most difficult subjects getting a good grade on the continuous assessment can be your lifesaver if you underperform on the final test (just imagine having a 20/20 on the continuous mark with 30% and a 6/20 on the final test, that makes a 10.2/20 of overall grade!!).

Another crucial aspect to consider is the intensive rhythm of the course and the scheduling of final tests. These exams are often strategically placed before or after holidays (mentioned earlier), and are typically compressed within a short time frame of just 2 to 3 days (for example, the SG tests are the same day and each one have a duration of 3 hours). The accelerated pace of the course further compounds the pressure, with just 5 weeks of classes culminating in the final test. So you can't skip a week of class like nothing is gonna happen. Moreover, reexamination tests are scheduled either in the same week or a week prior to the subsequent final test. In addition, the reexamination mark typically accounts for 20% of the initial mark, regardless of its value, while the remaining 80% is based on the subsequent final test. That's why we recommend you to work hard from the beginning and try not to fail the first exam.

11.5 I Have a Question or a Difficulty

f you need to talk to someone because you have problems and this affects your performance in studies you can contact, wherever you are, cellule-accompagnement@centralesupelec.fr. For any academic issue:

1st year students: virginie.marchal@centralesupelec.fr 2nd year students: christophe.launois@centralesupelec.fr

11.6 I WANT TO **P**ROVIDE A **F**EEDBACK

A ll the international students have one class delegate who is a member of the BDI. This student represents you to the administration and helps you if you have any problem: Edward Lucyszyn (edward.lucyszyn@student-cs.fr). If facing academic issues, degree-seeking students should contact the BDI studies division or Marisol Verstraete (marisol.verstraete@centralesupelec.fr).

CONCLUSION

e would like to thank Pics for the amazing photos they provided for this guide. We would also like to thank the PRI for their contribution proofreading. to this quide and

We hope that this guide was useful for you. We advise you to keep it on your computer or your phone in case you need any information. We, the BDI and the PRI, are looking forward to meeting you. We are sure everything is going to be fine and you are going to have a great time here.

The BDI is organizing an incredible international integration week for you all: you will discover the campus and make friends. Games, meals, visits to the city center and parties will be waiting for you from August 28th to September 4th.

